

Ecosystem Services Improvement Project

a strategy for climate change mitigation enhancement of forest cover improvement of ecosystem services livelihood opportunities for forest dependent communities

Review Meeting for Third Quarter, 2020-21
8th January 2021
State- Madhya Pradesh
K. Raman, IFS, APCCF, Green India Mission, MP



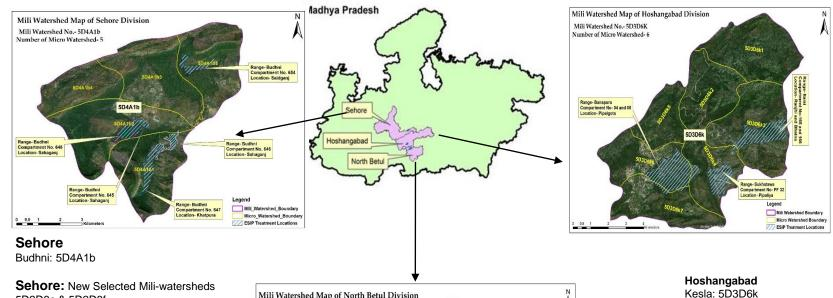




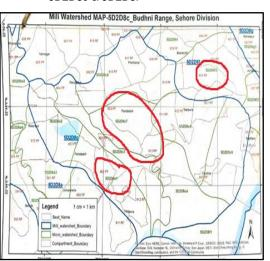


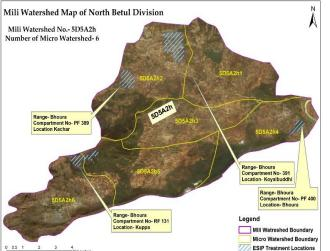


LOCATION MAP OF SELECTED LANDSCAPE UNDER ESIP



5D2D8c & 5D2D8f





North Betul Bhaunra: 5D5A2h











demographic details of project areas

Division	villages	male	female	total	нн	Sex ratio	sc	st	sc %	ST %	literacy %
Hoshangabad	20	5616	5233	10849	2135	932	586	7630	5.40	70.33	47.92
Sehore	8	2381	2059	4440	921	865	921	1540	20.74	34.68	55.58
Betul	8	2819	2710	5529	1162	961	424	4241	7.67	76.70	50.12
total of project	36	10816	10002	20818	4218	925	1931	13411	9.28	64.42	51.20

		L2 Level Landscapes		L3 Level						
S.		L2 Level Lai	nascapes	Landscapes		r orest F	Area (ha)			
No.	Ll Level		Mili-	Micro-	Dense	Open		Total	Non Forest	Total Area
	Landscapes	Division	watershed	watershed	Forest	Forest	Blank	Forest	Area (ha)	(ha)
1	Satpuda-	Hoshangabad	5D3D6k	7(5D3D6k1-7)	5,947.25	128.93	491.61	6,567.79	63.85	6,631.64
2	Narmada	North Betul	5D5A2h	6(5D5A2h1-6)	3,622.99	1063.96	754.28	5,441.23	4,139.34	9,580.57
Satpu	da-Narmada Tota	l			9,570.24	1,192.89	1,245.89	12,009.02	4,203.19	16,212.21
3	***		5D4Alb	5(5D4A1b1-5)	1,187.83	1,443.48	98.19	2,729.50	1,676.75	1,676.75
,	Vindhya Plateau	Sehore	5D2D8c	8(5D2D8c1-8)	1,757.58	1,337.76	204.62	3,299.96	4,308.48	4308.48
	1 lateau		5D2D8f	4(5D2D8f1-4)	543.11	1,467.90	92.68	2,103.69	1,819.23	5985.23
Vindl	nya Plateau Total				3,488.52	4,249.14	395.4925	8,133.15	7,804.46	11,970.46
Total	2	3	5	30	13,058.76	5,442.03	1,641.38	20,142.17	12,007.65	28,182.67

Progress in Brief











Cumulative Progress (as on 31 Dec, 2020)

1.Expenditure (Rs Lakh)	2686.55
2.Site preparation (ha.) -	2624
3. Plantation created (ha.) -	2424
4.Exposure visit organised (nos)-	17
5. Workshop conducted (nos)-	40
6. Capacity building (No. of Forest Staff trained)-	573
7. Trainings (No. of JFMCs members trained)-	5569
8.Livelihood ensured (nos)-	2518
9. Reimbursement claimed (Rs Lakh)	2026.37
10.Reimbursement claim settled (Rs Lakh)	2021.11

Cumulative Progress Component wise (2017-21)











S.No	Project Component	Financial Achievement (Rs Lakh)
1	Strengthening Capacity of Government Institutions in Forestry and Land Management Programs	186.95
2	Investments for Improving Forest Quality in Selected Landscapes-	2223.45
3	Scaling up SLEM in selected landscapes	83.03
4	Project Management and Coordination	193.11
5	Total	2686.55

Progress of FY 2020-21











Component wise progress as on 31st Dec, 2020

S. No	Project Component	Division	s Wise Fir	nancial Achieve	ement	Total
			(Rs.	Lakh)		Financial
		North	Sehore	Hoshangabad	R&E	Achievement
		Betul			Bhopal	(Rs. Lakh)
1	Strengthening Capacity of	3.33	6.27	6.4	0	16.00
	Government Institutions in					
	Forestry and Land Management					
	Programs					
2	Investments for Improving Forest	312.54	156.16	319.02	94.44	882.16
	Quality in Selected Landscapes					
3	Scaling up SLEM in selected	6.36	10.48	0.00	0.00	16.84
	landscapes					
4	Project Management and	57.14	1.12	0	0	58.26
	Coordination					
5	Total	379.37	174.03	325.42	94.44	973.25
	lotai					

Progress of FY 2020-21



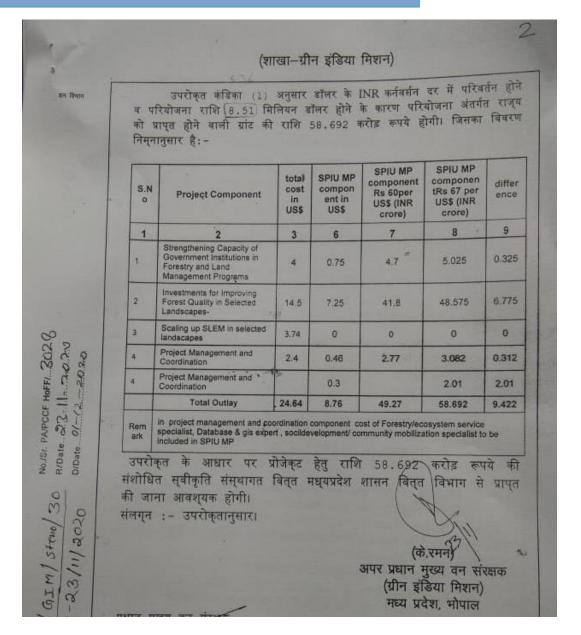








Approval from Govt of MP for revised cost of USD



Progress of FY 2020-21











- Tender was invited for the two projects under ESIP.
- The details of EOI received is as under

SI. No	Project Title	Number of EOI received
1.	Selection of a firm for developing IEC strategy and implementation of IEC Plan for ESIP	20
2.	Sustainable Harvesting Protocols, Value Addition & Value Chain development for Non Timber Forest Products in selected district of MP.	10

Progress Contd...













The State and District level Grievance Redressal Committee has been formed.





Progress Contd...











- Audit for Financial Year 2019-20 conducted from 19th Dec, 2020 to 7th Jan 2021.
- Report Expected.

Brief Progress continued....











Plantation details for Scheme ESIP (2020)

S.N.	Division	Category/ Submission	Range	Compt./ Village	Area Allotted (ha)	Pits dug for plantation	Plants transported	Plant Planted
1	North Betul	2.1.3 Investments	Bhaura	391 PF	50	50000	60000	50000
		in restoration	Bhaura	181 RF	130	10200	12240	10200
		works on degraded	Bhaura	128 RF	125	9000	10800	9000
		forestlands	Bhaura	130 RF	125	11500	13800	11500
			Bhaura	166 RF, 167 RF	135	10000	12000	10000
			Bhaura	159 RF	50	40000	48000	40000
			Bhaura	163 RF	80	8500	10200	8500
	North Betul Total				695	139200	167040	139200
2	Sehore		Budhni	647 RF	50	12000	12000	12000
3	Hoshangabad		Suktawa	PF 31-32	150	21500	23650	21500
			Itarsi	RF 160-161	150	21920	24112	21920
			Banapura	RF-2 436 437	300	75000	82500	75000
	Hoshangabad Total				600	118420	130262	118420
	Grand Total				1345	269620	309302	269620

Procurement Progress: SPIU MP











Doscription		INR in Rs	Comments/remarks		
Description	Total Value	Committed	Amt in Reporting Period		
RFQ	662.48	662.48	662.31	Procurement by operational units	
Direct	38.89	38.89	38.89	GIS software Payment made	
CQS	125.80	125.80	0	Government approval of RFP awaited	
Indv	106.08	106.08	41.85	Remunerations to SPIU consultants	
Total	933.25	933.25	743.05		

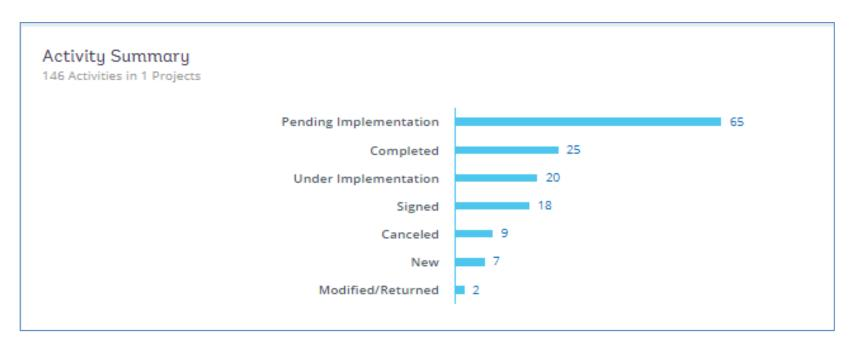
SPIU M.P. STEP Status of Activities











- Pending activities expected to be completed by May. 2021
- Random post review exercise of completed activities carried out in Sept. 2020 by Bank
- Procurement and Financial Management consultant has quit the project unit since 1 Dec 2020. Process for recruitment has started.

Monitoring & Evaluation: ESIP Result Framework & Monitoring











Indicators	PDO Level Results indicators	Cumulative Target	Achieveme	Remarks
mraroatoro	. Do zovo. resouno marsarere	year 2020	nt till Dec	i torriarrio
			2020	
Indicator One	People in targeted forest and	1500	996	
	adjacent communities with increase			
	monitory or non-monitory benefits			
	from forests (disaggregated by:			
	Female; ethnic minority/indigenous			
	people)			
	Females		243	
	Ethinic minority/ Indegenous people		873	
Indicator Four	Targeted beneficiary groups engaged	100	359	Households (out of
	in participatory planning under the			359 HHs 54.63%
	project			belongs to ST caste
				group)
Indicator Five	Direct Project beneficiaries of which	5000	7546	
	female (Nos)			
	Government institutions provided with	8	19	7 in North Betul,
1.3	capacity building support to improve			Sehore & 5 in
	management of forest resources (No.			Hoshangabad Divison
	of workshops)			
Intermediate Results	SLEM best practices disseminated on	3	0	Report of ESIP landscape
3.2	ICFRE knowledge platform (Nos)			of MP received. No
				suggested SLEM best practices started yet.
				pradilodo diarida yet.

Monitoring & Evaluation: ESIP Result Framework & Monitoring











Intermediate Result (Component 2): Investments for improving forest quality in selected landscapes

					-				
	Unit of		Cui	mulati	ve Tar	get Val	lue		
Intermediate Result Indicators	Measur e	Baseline 2015	2017	2018	2019	2020	2021	Frequenc y	Description/ Definition
Intermediate Results 2.2: Landscape area restored through treatment of 10,000 ha through project support		0	0	1079	2424	3024		Annual	Details of plantation is uploaded on plantation monitoring system. Regeneration status of restored area is published on GIM landscape portal.











Cumulative Progress (as on 31 Dec, 2020)

Activities Livelihood	Total										
Activities Livelliloud	Male	Female	Total	ST	sc	ОВС	GEN				
Mahua Collection and net distribution	698	225	923	767	74	. 56	26				
Bee Keeping	28	0	28	28	0	0	0				
Donapattal making	0	10	10	10	0	0	0				
Sericulture	27	8	35	32	3	0	0				
Vermicompost	259	2	261	203	20	33	5				
Poultry	110	260	370	272	54	5	39				
Dairy Farming	258	22	280	142	37	77	24				
Mushroom cultivation	54	64	118	108	0	0	10				
Fish farming	69	60	129	124	0	0	5				
Light motor driving	5	0	5	3	2	0	0				
Tailoring	0	231	231	148	38	34	11				
Secirity guard	21	0	21	6	1	14	0				
Computer training	32	30	62	39	23	0	0				
Sanitary Unit	0	12	12	12	0	0	0				
Electrician & Motor Winding	30	03	33	33	0	0	0				
Grand Total	1591	927	2518	1927	252	219	120				











Progress APO 2020-21 (as on 31 Dec, 2020)

Activities Livelihood	Total									
Activities Livelinood	Male	Female	Total	ST	SC	ОВС	GEN			
Mahua Collection and net distribution	257	59	316	205	111	. 0	0			
Vermicompost	0	80	80	07	73	0	O			
Poultry	46	109	155	118	17	20	O			
Mushroom cultivation	0	10	10	10	0	0	O			
Fish farming	71	20	91	81	10	0	0			
Electrician & Motor Winding	30	03	33	33	0	O	О			
Grand Total	404	281	685	454	211	20	0			
Percentage of female beneficiaries										
Percentage of ST beneficiaries										
Percentage of Vulnerable comm	unities						33.72%			

Electrician and motor winding Training Bhaura -N. Betul

Total Person Trained	Boys	Girls	Total Expenditure
33	30	03	Rs. 3,30,000/-

Achievements-

- 7 trained boys received contract of Rs. 80000/- with the local Panchayats for Electrical work under Prime Minister Aawas Yojana.
- 1 trained boy and 1 girl has started working as **Assistant Trainer** with the Training Provider NGO with a monthly salary of Rs. 6000/-.

• 2 boys has started working in Vardhman Fabric Budhni with starting Stipend of Rs. 7018/- which will be revised to Rs.10,450/- after six months.

















Vermicompost Unit Khatpura Budhni, Sehore





APO FY 2020-21 issues











Request for Post Facto Approval-

Under ESIP apo 2019-20 and apo 2020-21 of SPIU MP had been approved by NSC.

During execution of APO some activities has been revised. Following revision has been carried out

APO Year	Component under which activities has been revised	Unit	Target as per approved APO (in ha.)	Target revised (in ha.)
lı v	2.1.3	North Betul	400	695
	Investment in restoration works on degraded forest land	Sehore	50	50
		Hoshangabad	600	600
Total			1050	1345
2020-21	2.1.3	North Betul	0	200
	Investment in restoration works on degraded forest land	Sehore	400	200
		Hoshangabad	600	200
Total			1000	600

Shortfalls & Challenges











- ✓ Procurement cum Financial Management specialist resigned on 1st Dec, 2020.
- ✓ Specialized agencies for focused M&E need to be clarified
- ✓ State wise project fund allocation details not provided in PAD, PIP or the cost table for the components 1 and 2 of the project
- ✓ Van Vigyan Kendra is proposed in Bansapur nursery. ICFRE has assigned TFRI, Jabalpur to prepare and provide detail plan for the Van Vigyan Kendra.
- ✓ Exposure visit of project team ???



Thanks